



# Get Ready for AEP 2021: New Features and Updates to the Adult Education Pipeline Dashboard

CAEP WEBINAR APRIL 27, 2021







### Today's Presenters



Randy Tillery
Director: Workforce
& Postsecondary Ed
<a href="mailto:rtiller@wested.org">rtiller@wested.org</a>



Jessica Chittaphong
Product Manager, Data
Systems and Tools
jchitta@wested.org







#### Postsecondary Education & Workforce Group



The Postsecondary Education and Workforce
Development Group at WestEd strengthens the role of
higher education, workforce, and economic
development programs to improve student access and
outcomes in higher education and increase economic
mobility for low income families and communities.







### Today's Objectives

Review changes implemented on the Adult Education Pipeline

- Updates to calculations
- New metrics
- New features/tools







### If You are in the Wrong Place:

April 30, 12 Noon:

Understanding and Using the Adult Education Pipeline (AEP) Dashboard for Continuous Improvement







#### AE Pipeline

- Resource for adult educators, colleges, and consortia to improve student outcomes
- Metrics are aligned to the student journey including entry, progress, transition, completion of credentials, and employment
- Includes college MIS and K12 Adult Ed (TOPSpro) enrollment data and matching to EDD wage data
- Only complete source of college noncredit and K12 AE student data and outcomes
- Consortia and institutions are expected to use the AE Pipeline as the data source for the development of their three year plans (NOVA)







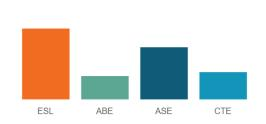
92,134

Total Adults Served

#### **AEP Score Card**

Consortium, member, and regional performance on the Measuring Our Success metrics.

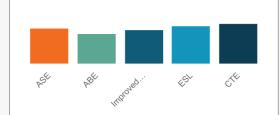
View AEP Score Card



#### **Students and Programs**

Explore program enrollment, student demographics, and barriers to employment.

View Students and Programs



#### **Progress**

Learn about skills gains in adult basic education, ESL, workforce preparation, and CTE programs.

View Progress

21% to ASE

15% to Postsecondary

#### **Transition**

Learn about student transition into postsecondary education and college credit pathways.

View Transition



#### Success

Information on completion of diplomas, certificates, and college credit awards.

View Success

+20%

Change in Earnings

#### **Employment and Earnings**

Access  $2^{\text{nd}}$  and  $4^{\text{th}}$  quarter employment, annual earnings, and earning gains data.

View Earnings







# Why make changes?



ALIGN TO OTHER DASHBOARDS



FEEDBACK FROM THE FIELD



IDENTIFY A CODING ERROR



PRECISION OF DEFINITIONS







# Review of Changes & Updates

2019-2020







#### REPORTABLE INDIVIDUAL SERVED

#### Changes

Excluded Supervised Tutoring (493009) & Study Skills (493014) COMIS TOP codes

 All students who receive services included (regardless of enrollment)

#### What Does This Mean

Corrects for overreporting of noncredit students

Counts for all learners who receive some kind of service provided through an adult education program







# PARTICIPANTS W/ 12+ INSTRUCTIONAL CONTACT HRS

#### Changes

Only enrollment or positive attendance hours in courses in any of the six major CAEP program areas are included in this build.

#### What Does This Mean

- Aligns with CAEP priorities
- Influences any metric where Participant is the Denominator (e.g., Transitions)







### Demographic Changes

#### Changes

- ▶ Gender: Added Non-Binary option
- Age: updated categories to align with WIOA reporting
- Adults with Disabilities: Additional criterion CASAS TE "Vocational Rehabilitation Services" and COMIS "SD01"
- Social Security Number additional matching efforts







# COMPLETED AN IMMIGRATION INTEGRATION MILESTONE

#### Changes

- Previous Label: Participants Who Completed an ESL Milestone
- Includes completed a COMIS EL Civics course
- Includes Immigrant Integration Indicators (I3) outcomes relating to EL Civics COAAPs
- Denominator changed to All Participants

#### What Does This Mean

- More closely aligns with Immigrant Integration initiative and CAEP priority
- Expands the student universe to include any learner, rather than those just identified as ESL







### Additional Changes

#### Metrics

- Completed a Postsecondary Credential
- Earned a Low-Unit Credit
   Certificate
   Earned a HIGH-UNIT
   Credit Certificate
- Earned a PostsecondaryNoncredit CTE Certificate

#### What Does This Mean

- Expanded student universe to all participants
- Outcomes counted where students were a participant
- Added or refined courses
- Added or refined Awards

\*For additional information see Changes in Definitions document:

https://www.calpassplus.org/CalPassPlus2.0/Media/Launc hboard/ae/Changes%20in%20Definitions AEP%204.0 April %202021.pdf





# What do changes look like on the AEP Dashboard



Change is implemented for all years shown



Updated numbers



New displays



New metrics



Additional information







# New Metrics THE FUN STUFF








# Transitions to Postsecondary

Transition to Career Technical Education (CTE)

Transition to Credit College Courses







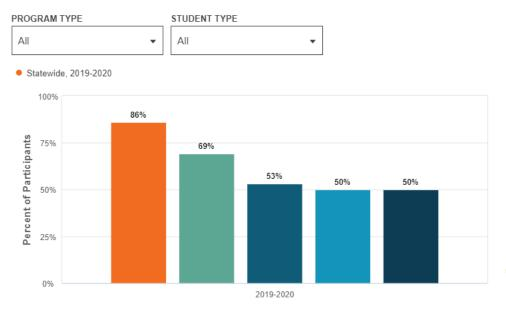


# Top Five Institutions

- ESL, ABE and ASE Participants Who Transition to Postsecondary
- Participants Earning a Diploma, GED, or High School Equivalency
- Participants Who Completed a Postsecondary Credential
- Participants Earning a Postsecondary Noncredit CTE Certificate
- Employment Four Quarters After Exit
- Change in Earnings
- Annual Earnings Compared to the Living Wage

#### Top Five Institutions for Earning a Postsecondary Noncredit CTE Certificate

Top five institutions for participants who earned a career technical education (CTE) certificate in a K12 adult school or college noncredit program in the selected year.









#### Participants in English as a Second Language (ESL)

Among all participants, the number of participants in programs that provide instruction in the English language to adult, non-native English speakers with varied academic, vocational, citizenship, and personal goals. ?

# Time Trenc The number of Participants in who enrolled in English language programs that provide instruction to adult, non-native English speakers for the Academic Year selected in the dashboard. This is the number of Participants who have received 12 or more hours of services, and enrolled in an English as a second language program. These participants may have varied academic, vocational, citizenship, and personal goals, in addition to increasing their English language skill.

# Tool Tips







#### Drilldowns

#### **DEMOGRAPHICS**

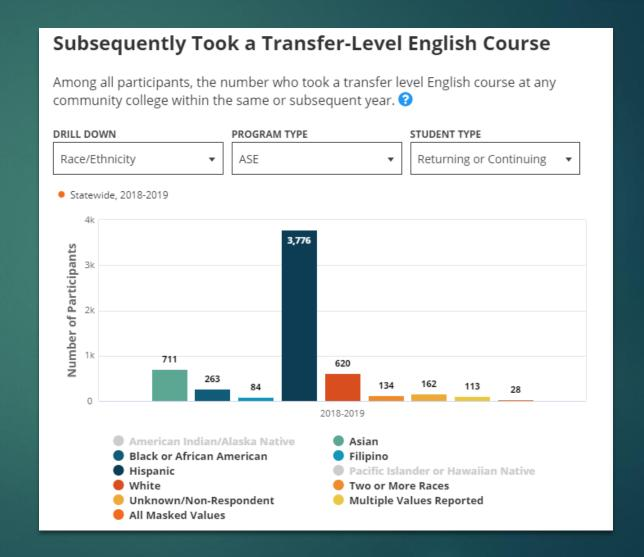
- Race/Ethnicity
- Age
- > Gender

#### PROGRAM TYPE

- > ABE
- > ASE
- > CTE
- > ESL

#### STUDENT TYPE

- > First Time
- Returning or Continuing









# Explore These on the AEP

AEP LIVE DEMO

HTTPS://WWW.CALPASSPLUS.ORG/LAUNCHBOARD/ADULT-EDUCATION-PIPELINE.ASPX







# Using Data for Planning

- > Ask Questions
- Identify Trends
- Identify Gaps
- Set Goals
- Identify Thought Partners (e.g., other institutions who can be engaged to discuss solutions, programming, etc.)









# Questions & Discussion







## Upcoming Webinars

#### **CAEP Webinars**

- April 30, 12:00 PM: Understanding & Using the Adult Education Pipeline (AEP) Dashboard for Continuous Improvement
- May 5, 1:00 PM: Three-year Consortium Planning Using the AEP Dashboard (NOTE: 90 minutes)
- May 12, 1:00 PM: Why Do My Data Reports Look Different: AEP Dashboard & CASAS TopsPro Enterprise
- May 19, 1:00 PM: What's it all About: CB 21, NRS Educational Functioning Levels, & Curriculum Alignment
- ▶ REGISTER: https://register.aebg.org/index.cfm?fuseaction=eventList







#### Thank You!



Randy Tillery
Director: Workforce
& Postsecondary Ed
<a href="mailto:rtiller@wested.org">rtiller@wested.org</a>



Jessica Chittaphong

AEP Dashboard Manager &
Program Coordinator
jchitta@wested.org

